Vanuatu

Transport Climate Profile

Population (2024) 342.3 thousand

Urban population **26**%

Below 18 y.o. **47**%

Population density

Rural population

74%

Above 60 y.o.

2022, transport contributed 42.7%.

Income class

3,291 USD

Low and lower middle income

(1,2)

(3)

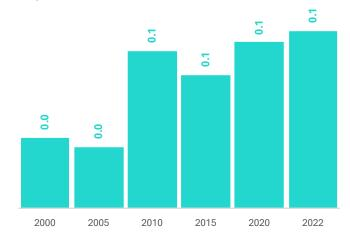
GDP per capita (PPP, 2022)

6%

27 persons per sqkm

Transport and Climate Change

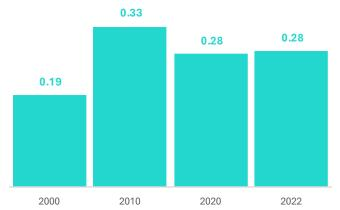
Transport fossil CO2 emissions, million tonnes



Transport CO2 emissions intensity with GDP, 2022 86.1 gCO2 per USD

Asia-Pacific average is 33.2 gCO2 per USD

Transport fossil CO2 emissions per capita, tonnes



In 2010, transport contributed 52.3% of total fossil CO2 emissions. By

Share of transport CO2 emissions by mode (2022)

Domestic consumption per capita, tonnes (2024)

(1,2) used in the economy (used domestic extraction plus imports),

minus the materials that are exported.

Domestic consumption is the total amount of materials directly

Subregion

Pacific

Gross domestic product

(GDP PPP, 2022)

5.9 tonnes

(4)

1.08 billion USD

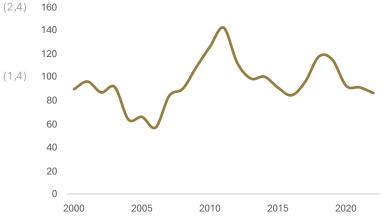
| Road | Rail 86.1% 0.0% (4)| Aviation | Navigation 7.9% 6.0% (4)

Navigation and aviation only includes domestic transportation

Between 2000-2015, road transport contributed 75.3% in transport fossil CO2 emissions. Between 2016-2022, road transport contributed 84.6%.

Transport CO2 emissions intensity with GDP trend, gCO2 per USD

(2,4)160





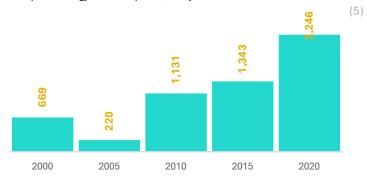






(5)

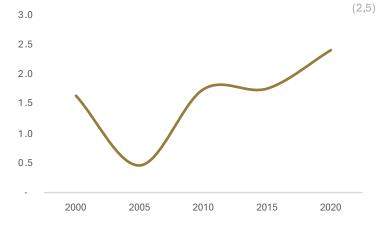
Transport energy consumption, terajoules



Transport energy intensity with GDP, 2020 2.4 MJ per USD

Asia-Pacific average is 0.5 MJ per USD

Transport energy intensity with GDP trend, MJ per USD




Transport fossil fuel subsidies, cumulative from 2010 to 2022 None

0.0% of Asia-Pacific total

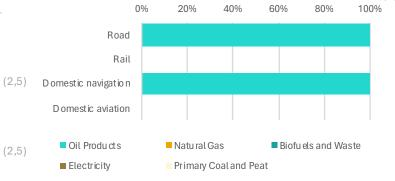
Implicit fossil fuel subsidies due to externalities

Share of transport energy consumption by mode (2020)



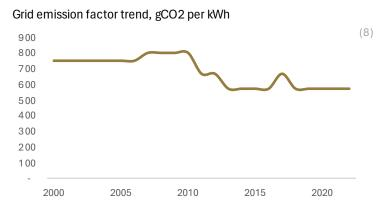
Navigation and aviation only includes domestic transportation

Share of transport energy consumption by source (2020)

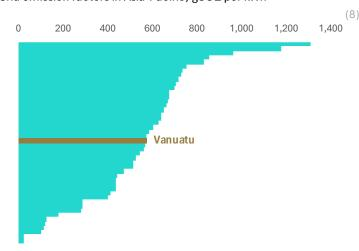








Grid emission factors in Asia-Pacific, gCO2 per kWh







(6)

(7)





Vehicle Fleet

Road vehicles (2023)

n.d.

Road vehicle motorization rate (2023)

n.d.

Road vehicles include 2- and 3-wheelers, LDVs, buses and other informal public transport, trucks, and other unclassified types

Electric road vehicle import value (2017-2022)

9) |Total |Hybrid-electric

485 thousand USD 384 thousand USD (11)

(1,9) Electric road vehicle share in total road vehicle import value trend

(11)

Share of vehicles by type

Bus vehicle production, units

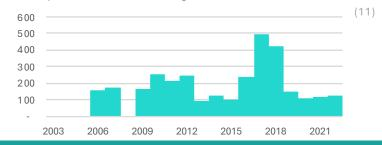
Bus import value (2017-2022) **11.9 million USD**

(11)

(12)

0.50%

(10) Bus import value trend, assuming 2015=100



Adaptation

Average annual losses to transport infrastructure due to hazards (2023)

1.59 million USD

Share of average annual losses due to hazards, by mode (2022)

National road vulnerability index ranking (2023)

n.d. (14)

Share of population in low elevated coastal zones (2018)

1%

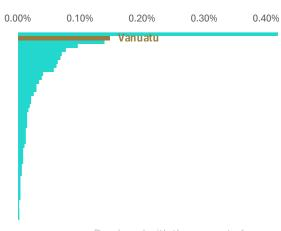




(12)

(13)

Average annual losses to transport infrastructure due to hazards, as a share of GDP, in Asia-Pacific (2023)







Urban Transport

Urban rapid transit length (2021)

|LRT None None

| Metro

None

Urban rapid transit ratio (2021)

NA

Urban rapid transit ratio, kilometers per million urban population (2000-2021)

Urban rapid transit ratio in Asia- Pacific, kilometers per million urban population (2021)

(16)

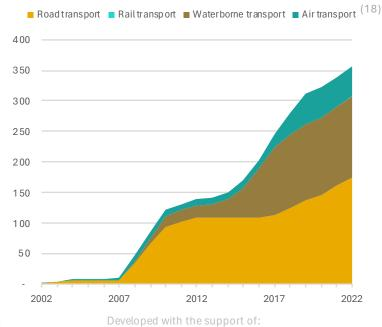
(16)

(1,16)

Transport Investment

Public-private partnership investments in the transport sector, million USD

Official development assistance in the transport sector, million USD





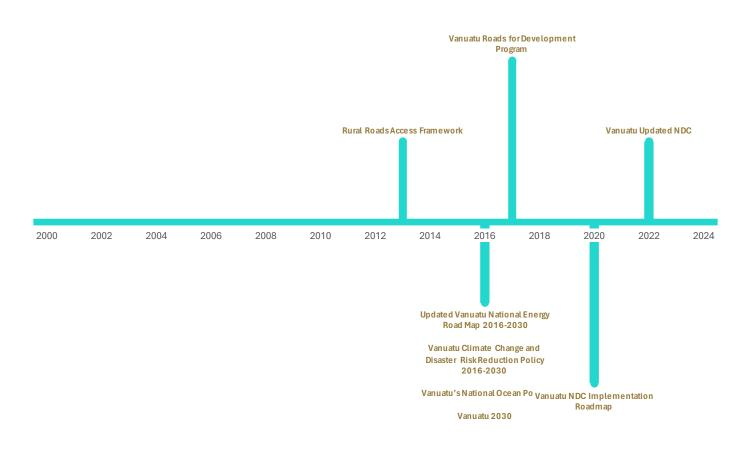






Transport Climate Policy Documents

Transport-related policy documents in Vanuatu



Selection made based on the number of climate change mitigation and adaptation

Nationally Determined Contributions

Vanuatu Updated NDC (adopted in 2022)

	nuau	nail	Domestic	Domestic	Ulball	
	transport	transport	navigation	aviation	transport	
Mitigation measures						
Mitigation targets	Yes		Yes	Yes		
Adaptation measures						
Adaptation targets						

Long-term Strategies

None

Mitigation measures Mitigation targets Adaptation measures Adaptation targets

Road	Rail	Domestic	Domestic	Urban
transport	transport	navigation	aviation	transport

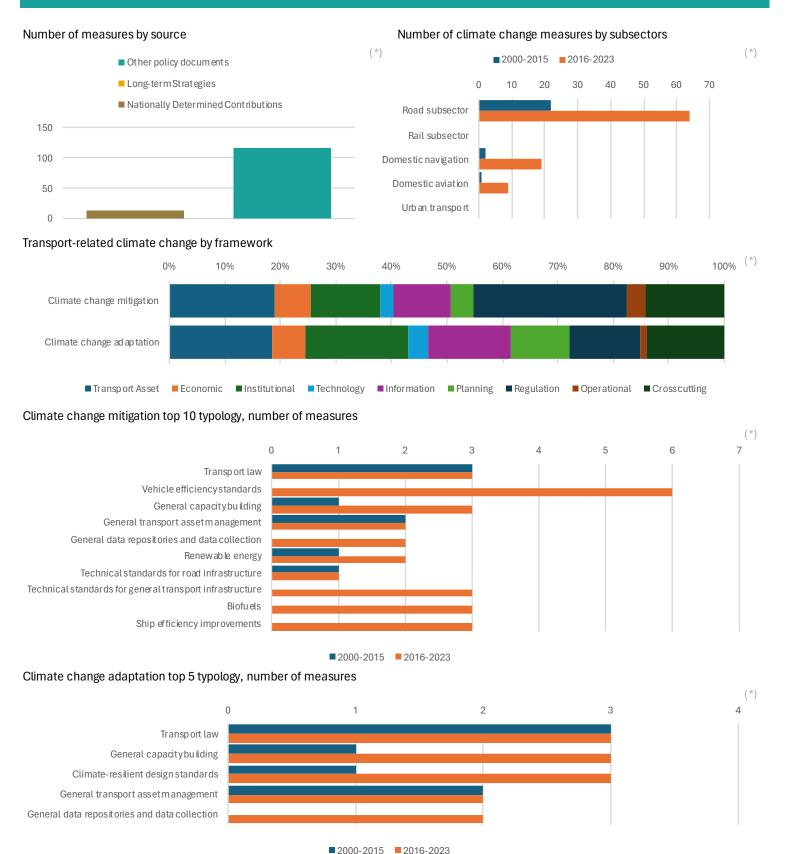








Transport Climate Policy Overview













Climate Change Mitigation Policy Measures - Road Transport

Policy document	Year	Measures
Laws of the Republic of Vanuatu Road Traffic (Control)	1962	Vehicle inspection and maintenance, Access restriction by corridor/ road, Transport law, Passenger and freight load limits, Road-side checks on overloading
Updated Vanuatu National Energy Road Map 2016-2030	2016	Renewable energy, Vehicle labelling, Biofuels, Energy efficient vehicle purchase incentives, Vehicle taxes, Development of national energy plan/ policy, Vehicle efficiency standards
Vanuatu NDC Implementation Roadmap	2020	General e-mobility, Biofuels, Vehicle efficiency standards
Vanuatu Updated NDC	2022	General e-mobility, Biofuels, Vehicle efficiency standards
Public Roads Act No. 35 of 2013	2013	Technical standards for road infrastructure, Define roles and accountabilities across agencies, Transport law
Global Status Report on Road Safety 2018	2018	Vehicle inspection and maintenance, Design standards for sidewalks and bicycle paths, Vehicle import inspections
Vanuatu Climate Change and Disaster Risk Reduction Policy 2016-2030	2016	Renewable energy, Fuel quality, Technology and knowledge transfer, Vehicle efficiency standards
Rural Roads Access Framework	2013	Surface treatment resurfacing, General transport asset management, General capacity building, Road infrastructure expansion
Vanuatu Roads for Development Program	2017	General data repositories and data collection, Technical standards for road infrastructure, Performance-based transport maintenance contracts, Routine transport asset maintenance, Technologies on transport asset management, General transport asset management, General transport finance, General capacity building, General transport institutional reform
Vanuatu Transport Sector Support Program (VTSSP)	n.d.	General data repositories and data collection, Technical standards for road infrastructure
Voluntary National Review on the Implementation of the 2030 Agenda for Sustainable Development	2019	General infrastructure improvements
Vanuatu 2030	2016	General transport asset management
Vanuatu Infrastructure Investment Plan	2015	Transport asset management funding strategy, General transport asset management, Road infrastructure expansion
MIPU 2020 Corporate Plan	2020	Reference to finance mechanisms within country

Climate Change Mitigation Targets - Road Transport

Policy document	Target year	Targets
Vanuatu NDC Implementation Roadmap	2030	20 percent biodiesel (biofuel) blending in diesel
Vanuatu Updated NDC	2030	By 2030, 20 % bio-diesel (bio-fuel) blending in diesel.
Vanuatu NDC Implementation Roadmap	2030	Electric vehicles (e-buses) for public transportation (10 percent of total public buses) Electric cars (e-Cars) in Vanuatu (10 percent of government fleet) 1,000 electric two-wheelers (e-bikes)/three-wheelers (e-rickshaws)
Vanuatu Updated NDC	2030	Electric Vehicles (e-mobility): by 2030, (a) Introduce e-buses for public transportation (10% of total public buses); (b) Introduce e-cars in Vanuatu (10% of government fleet); and (c) 1000 electric two wheelers (e-bikes)/three wheelers (e-rickshaw).
Updated Vanuatu National Energy Road Map 2016-2030	2030	Explore the potential for powering sea-going vessels and land-based vehicles with renewable energy
Updated Vanuatu National Energy Road Map 2016-2030	2030	Improve transport (land and marine) energy efficiency: % saving on BAU projection = 10 (2030)
Vanuatu NDC Implementation Roadmap	2030	Improve transport (land and marine) energy efficiency - % savings on BAU projection= 10% (2030)
Vanuatu Updated NDC	2030	By 2030, 10% improvement in transport (land and marine) energy efficiency.
Vanuatu Updated NDC	2030	By 2030, Mileage and Emission Standards for Vehicles.



Climate Change Mitigation Policy Measures - Domestic Navigation

Policy document	Year	Measures
Updated Vanuatu National Energy Road Map 2016-2030	2016	Renewable energy, Biofuels, Development of national energy plan/ policy
Vanuatu NDC Implementation Roadmap	2020	Biofuels, Ship efficiency improvements
Vanuatu Updated NDC	2022	Biofuels, Ship efficiency improvements
Vanuatu Climate Change and Disaster Risk Reduction Policy 2016-2030	2016	Renewable energy, Fuel quality, Ship efficiency improvements
Vanuatu's National Ocean Policy	2016	General inland waterways (IWT) improvement, Technical standards for general transport infrastructure, Vessel scrappage and retrofit schemes, General shipping improvement, General capacity building, General transport institutional reform
Voluntary National Review on the Implementation of the 2030 Agenda for Sustainable Development	2019	General infrastructure improvements
Vanuatu 2030	2016	General transport asset management
MIPU 2020 Corporate Plan	2020	Reference to finance mechanisms within country
MARITIME ACT	2011	Transport law



Climate Change Mitigation Targets - Domestic Navigation

Policy document	Target year	Targets
Vanuatu NDC Implementation Roadmap	2030	20 percent biodiesel (biofuel) blending in diesel
Vanuatu Updated NDC	2030	By 2030, 20 % bio-diesel (bio-fuel) blending in diesel.
Updated Vanuatu National Energy Road Map 2016-2030	2030	Explore the potential for powering sea-going vessels and land-based vehicles with renewable energy
Vanuatu NDC Implementation Roadmap	2030	Improve transport (land and marine) energy efficiency - % savings on BAU projection= 10% (2030)
Vanuatu Updated NDC	2030	By 2030, 10% improvement in transport (land and marine) energy efficiency.



Climate Change Mitigation Policy Measures - Domestic Aviation

Policy document	Year	Measures
Vanuatu NDC Implementation Roadmap	2020	Biofuels
Vanuatu Updated NDC	2022	Biofuels
Updated Vanuatu National Energy Road Map	2016	Development of national energy plan/ policy
Vanuatu Climate Change and Disaster Risk	2016	Fuel quality
Vanuatu Tourism Market Development Plan	2019	General aviation improvements
Voluntary National Review on the	2019	General infrastructure improvements
Vanuatu 2030	2016	General transport asset management
MIPU 2020 Corporate Plan	2020	Reference to finance mechanisms within country
Civil Aviation Act	2021	Transport law



Climate Change Mitigation Targets - Domestic Aviation

Policy document	Target year	Targets
Vanuatu NDC Implementation Roadmap	2030	20 percent biodiesel (biofuel) blending in diesel
Vanuatu Updated NDC	2030	By 2030, 20 % bio-diesel (bio-fuel) blending in diesel.

Climate Change Adaptation Policy Measures

Policy document	Year	Measures
Rural Roads Access Framework	2013	Climate-resilient design standards, Surface treatment resurfacing, Transport infrastructure resilience, General transport asset management, General capacity building (Sub-sectors: Road transport)
Vanuatu 2030	2016	Climate-resilient design standards, General international conventions, Transport infrastructure resilience, General transport asset management, Stakeholder Involvement (Sub-sectors: Road transport, Domestic Navigation, Domestic Aviation)
Vanuatu Climate Change and Disaster Risk Reduction Policy 2016-2030	2016	Disaster notification/ early warning system, Climate-resilient design standards, Technology and knowledge transfer, Disaster monitoring and risk assessment for transport infrastructure (Sub-sectors: Road transport)
Vanuatu Roads for Development Program	2017	General data repositories and data collection, Climate-resilient design standards, Performance-based transport maintenance contracts, Routine transport asset maintenance, Technologies on transport asset management, General transport asset management, General transport finance, Reference to finance mechanisms within country, Technology and knowledge transfer, General capacity building, General transport institutional reform, Involvement of subnational government for transport activities, Stakeholder Involvement, Development of transport adaptation/ emergency/ disaster plan/ policy (Sub-sectors: Road transport)
Public Roads Act No. 35 of 2013	2013	Define roles and accountabilities across agencies, Transport law (Sub-sectors: Road transport)
National Policy on Climate Change and Disaster-Induced Displacement	2018	Relocation from climate-risk areas, Development of transport adaptation/ emergency/ disaster plan/ policy (Sub-sectors: NA)
Vanuatu Updated NDC	2022	Disaster notification/ early warning system (Sub-sectors: NA)
Updated Vanuatu National Energy Road Map 2016-2030	2016	General data repositories and data collection, General capacity building (Sub-sectors: NA)
Vanuatu Transport Sector Support Program (VTSSP)	n.d.	General data repositories and data collection, General capacity building, General transport institutional reform, Reporting, transparency, feedback mechanism (Sub-sectors: Road transport)
Vanuatu's National Ocean Policy	2016	General capacity building, General transport institutional reform, Transport law (Sub-sectors: Domestic Navigation)
Vanuatu Infrastructure Investment Plan	2015	Transport asset management funding strategy, General transport asset management (Sub-sectors: Road transport)
MIPU 2020 Corporate Plan	2020	Reference to finance mechanisms within country, Stakeholder Involvement, Transport law (Sub-sectors: Road transport, Domestic Navigation, Domestic Aviation)
Civil Aviation Act	2021	Transport law (Sub-sectors: Domestic Aviation)
Laws of the Republic of Vanuatu Road Traffic (Control)	1962	Transport law (Sub-sectors: Road transport)
MARITIME ACT	2011	Transport law (Sub-sectors: Domestic Navigation)

Notes



(*) Policy measures and targets were extracted from policy documents as listed in the ATO National Transport Policies Database

https://bit.ly/ATOpolicyrepository

References

(1) UN Population Database (2022), https://population.un.org/wpp/

(2) World Bank (2022), https://data.worldbank.org/

(3) Global Materials Flow Database (UNEP, 2023),

https://www.resourcepanel.org/global-material-flows-database

(4) Emissions Database for Global Atmospheric Research (EC, 2023),

https://edgar.jrc.ec.europa.eu/

(5) UN Energy Statistics (2021),

https://unstats.un.org/unsd/energystats/dataPortal/

(6) Fossil Fuels Consumption Subsidies 2022 (IEA, 2022),

https://www.iea.org/reports/fossil-fuels-consumption-subsidies-2022

(7) Climate Change Dashboard (IMF, 2024), https://climatedata.imf.org/pages/accessdata

(8) Ember (2023),

https://ember-climate.org/data-catalogue/yearly-electricity-data/

(9) Country Official Statistics

(10) International Organization of Motor Vehicle Manufacturers (OICA, 2023),

https://www.oica.net/production-statistics/

(11) Trademap (ITC, 2024), https://www.trademap.org/

(12) Koks, et al. (2019), https://www.nature.com/articles/s41467-019-10442-3

(13) Coalition for Disaster Resilient Infrastructure (CDRI, 2023), https://giri.unepgrid.ch/facts-figures/building-infrastructures

(14) Koks, et al. (2023),

https://iopscience.iop.org/article/10.1088/2634-4505/acd1aa

(15) Environmental Vulnerability Indicators (UN. 2018).

https://www.un.org/development/desa/dpad/least-developed-country-category/evi-indicators-ldc.html

(16) Rapid Transit Database (ITDP, 2022), https://www.itdp.org/rapid-transit-database/

(17) PPI Database (World Bank, 2023), https://ppi.worldbank.org/en/ppi

(18) Organisation for Economic Co-operation and Development (OECD) (2022),

https://stats.oecd.org/Index.aspx?DataSetCode=CRS1#

Disclaimer

The Asian Transport Outlook (ATO) project collects, collates, and organizes data from publicly available official, as well as reputable and peer-reviewed secondary sources, which may contain incomplete or inconsistent data. It is important to note that the ATO does not generate data. Moreover, while the ATO carries out quality control and assurance of whether the data are truthfully reflected in the ATO, the ATO does not make any warranties or representations as to the appropriateness, quality, accuracy, or completeness of the data in the ATO databases, and in the knowledge products that are produced from such. Users are encouraged to scrutinize, verify, interpret, and judge the data before utilizing them.

The ATO is an initiative developed under TA-6763 REG: Accelerating Innovation in Transport - Asian Transport Outlook: Phase 3 (55119-001) of the Asian Development Bank (ADB) and is also being supported by the Asian Infrastructure Investment Bank (AIIB) through Purchase Order No. CW39446

AIIB Support: Asian Transport Outlook Phase 3.

The designations and the presentations of the materials used in this publication, including their respective citations, maps and bibliography, do not imply the expression of any opinion whatsoever on the part of the United Nations concerning the legal status of any country, territory, city or area or of its authorities, or concerning the delimitation of its frontiers or boundaries.







