Lao People's Democratic Republic

Gender in Transport

Population (2024) **7.7 million**

Female population

50%

GDP (PPP, 2022)
70.68 billion USD

GDP per capita (PPP, 2022)

9,387 USD

(2)

(4)

Employment in transport

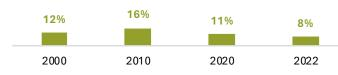
Female employment in transport sector (2022)

4.9 thousand female employees

Total employment in transport sector (2022) **60.1 thous and employees**

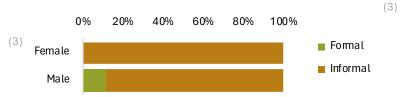
Between 2010 and 2022, Lao People's Democratic Republic's female employment in the transport sector decreased by -0.7 thousand female employees, decreasing by -1% annually

Share of females in total transport employment



Share of transport in total female employment

Share of females in transport-related employment by nature of work (formal and informal) (2023)



Transport-related employment covers (1) wholes ale and retail trade and repair of motor vehicles and motorcycles, (2) land transport and transportvia pipelines, (3) warehousing and support activities for transportation, (4) manufacture of coke and refined petroleum products, (5) water transport, (6) manufacture of motorvehicles, trailers and semi-trailers, (7) interpretation of the transport of the product o

 (7) air transport, (8) manufacture of other transport equipment, (9) postal and courier activities

Average monthly wage in transport and storage (2022)

| Female | Male | Male | 256 USD | (3)

Home-based workers as a percentage of total employment (2017)

0.24%	0.48%	0.44%	0.35%
2000	2010	2020	2022

Female employment in transport by economic activity

Whole sale and retail trade and repair of motor vehicles and motorcycles

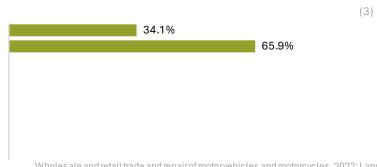
Land transport and transport via pipelines

Ware housing and support activities for transportation Manufacture of coke and refined petroleum products Water transport

Manufacture of motor vehicles, trailers and semi-trailers

Air transport

Manufacture of other transport equipment Postal and courier activities



Wholes ale and retail trade and repair of motor vehicles and motorcycles, 2022; Land transport and transport via pipelines, 2017





Developed with the support of:



(9)

(10)

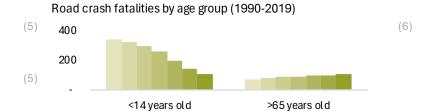
(11)

Road safety

Total road crash fatalities (2021)

1.2 thousand deaths

Share of females in road crash fatalities (2021) 23%



Others

Global Gender Gap ranking (out of 152 countries)



Share of total population shopping using the internet (2021) | Female population | Total population 12% 10%

10%

Share of households with female head (2005)

Share of women in high-level decision-making positions in the environment, transport, and energy sectors n.d.

Share of population with insufficient physical activity (2016) | Female population | Total population 21% 16%

(8)







Gender in transport policy

Availability of explicit gender-related transport measures in Lao People's Democratic Republic's policies

National Development Strategy
Other National-level Policy
Multi-Modal Transport Policy
Urban Plan
Gender-focused Strategy
SDG-focused Policy
Road Infrastructure and Operations Policy
Rail Policy
Shipping/ Inland Water Transport Policy
Aviation Policy
Logistics Policy
Active Transport Policy
Automotive Policy
Climate Change Strategy
Energy Plan

Policy document	Year	Gender-specific policy measures	
8th Five-Year National Socio-Economic Development Plan (2016-2020)	2016	Ensure gender equality in economic opportunities, including access to resources such as land, funds, technologies and basic infrastructure (electricity, roads, markets).	

Air Pollution Strategy Road Safety Strategy

Notes



(*) Policy measures and targets were extracted from policy documents as listed in the ATO National Transport Policies Database

https://bit.ly/ATOpolicyrepository

References

(1) UN Population Database (2022), https://population.un.org/wpp/

(2) World Bank (2022), https://data.worldbank.org/

(3) International Labor Organization (ILO, 2023), https://ilostat.ilo.org/data/bulk/

(4) Working from home: from invisibility to decent work (ILO, 2021),

https://webapps.ilo.org/digitalguides/en-gb/story/working-from-home#introduction

(5) Global Status Report on Road Safety 2023 (WHO, 2023),

https://www.who.int/teams/social-determinants-of-health/safety-and-mobility/global-status-report-on-road-safety-2023

(6) Global Burden of Disease 2021 (IHME, 2023), https://vizhub.healthdata.org/gbd-results/

(7) Global Gender Gap Report 2022 (WEF, 2022), https://www.weforum.org/publications/global-gender-gap-report-2022/

(8) International Telecommunication Union (ITU, 2022), https://www.itu.int/en/ITU-D/Statistics/Pages/stat/default.aspx

(9) UN Database on Household Size and Composition (2022), https://population.un.org/Household/index.html

(10) ESMAP Gender and Energy Indicators (World Bank, 2022), https://energydata.info/dataset/esmap-gender-and-energy-indicators

(11) Global Health Observatory (WHO, 2016),

https://www.who.int/data/gho/data/indicators/indicator-details/GHO/prevalence-of-insufficient-physical-activity-among-adults-aged-18-years-(age-standardized-estimate)-(-)

Disclaimer

The Asian Transport Outlook (ATO) project collects, collates, and organizes data from publicly available official, as well as reputable and peer-reviewed secondary sources, which may contain incomplete or inconsistent data. It is important to note that the ATO does not generate data. Moreover, while the ATO carries out quality control and assurance of whether the data are truthfully reflected in the ATO, the ATO does not make any warranties or representations as to the appropriateness, quality, accuracy, or completeness of the data in the ATO databases, and in the knowledge products that are produced from such. Users are encouraged to scrutinize, verify, interpret, and judge the data before utilizing them.

The ATO is an initiative developed under TA-6763 REG: Accelerating Innovation in Transport - Asian Transport Outlook: Phase 3 (55119-001) of the Asian Development Bank (ADB) and is also being supported by the Asian Infrastructure Investment Bank (AIIB) through Purchase Order No. CW39446 AIIB Support: Asian Transport Outlook Phase 3.





