Maldives

Gender in Transport

Population (2024) 517.9 thousand Female population

43%

GDP (PPP, 2022) 13.16 billion USD GDP per capita (PPP, 2022)

25,125 USD

(2)

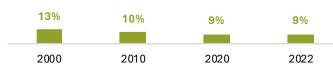
Employment in transport

Female employment in transport sector (2022) 2.1 thousand female employees

Total employment in transport sector (2022) 24.4 thousand employees

Between 2010 and 2022, Maldives's female employment in the transport sector increased by 0.9 thousand female employees, growing 5% annually

Share of females in total transport employment



Share of transport in total female employment

Share of females in transport-related employment by nature of work (formal and informal) (2023)

(3)

Transport-related employment covers (1) wholes ale and retail trade and repair of motor vehicles and motorcycles, (2) land transport and transport via pipelines, (3) warehousing and support activities for transportation, (4) manufacture of coke and refined petroleum products, (5) water transport, (6) manufacture of motor vehicles, trailers and semi-trailers,

(7) air transport, (8) manufacture of other transport equipment, (9) postal and courier activities

Average monthly wage in transport and storage (2019)

| Female | Male **758 USD** 877 USD

Home-based workers as a percentage of total employment (0)

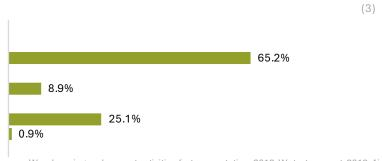
| Women | Men n.d. n.d.

(4)

4%	3%	3%	3%	
2000	2010	2020	2022	

Female employment in transport by economic activity

Whole sale and retail trade and repair of motor vehicles and motorcycles Land transport and transport via pipelines Ware housing and support activities for transportation Manufacture of coke and refined petroleum products Water transport Manufacture of motor vehicles, trailers and semi-trailers Airtransport Manufacture of other transport equipment



Warehousing and support activities for transportation, 2019; Water transport, 2019; Air transport, 2019; Manufacture of other transport equipment, 2014



Postal and courier activities



Developed with the support of:



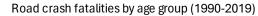
(10)

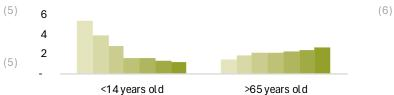
Road safety

Total road crash fatalities (2021)

7 deaths

Share of females in road crash fatalities (2021) 40%





Others

Global Gender Gap ranking (out of 152 countries)



Share of total population shopping using the internet (2022) | Female population |Total population n.d.

n.d.

Share of households with female head (2017)

(8)

Share of women in high-level decision-making positions in the environment, transport, and energy sectors n.d.

Share of population with insufficient physical activity (2016) | Female population | Total population 35% 30% (11)







Maldives Gender in Transport

Gender in transport policy

Availability of explicit gender-related tra	ansport measures in Maldives's policies
---	---

National Development Strategy	Yes
Other National-level Policy	
Multi-Modal Transport Policy	
Urban Plan	
Gender-focused Strategy	
SDG-focused Policy	
Road Infrastructure and Operations Policy	
Rail Policy	
Shipping/ Inland Water Transport Policy	
Aviation Policy	
Logistics Policy	
Active Transport Policy	
Automotive Policy	
Climate Change Strategy	Yes
Energy Plan	
Air Pollution Strategy	
Road Safety Strategy	

Policy document	Year	Gender-specific policy measures	
Strategic Action Plan 19-23	2019	Review and modify buses and bus terminals to ensure passenger safety and accessibility, with a specific focus on PWDs, pregnant women, people with young children, and senior citizens	
Biennial update report (BUR). BUR 1	2019	Economy-wide: Promoting and enhancing gender equality and women's equal participation, including in policies and programmes in the public and private sectors in SIDS.	
Strategic Action Plan 19-23	2019	Review and modify ferry terminal facilities to ensure passenger safety and accessibility, with a specific focus on PWDs, pregnant women, people with young children, and senior citizens Review and modify buses and bus terminals to ensure passenger safety and accessibility, with a specific focus on PWDs, pregnant women, people with young children, and senior citizens	

Gender-specific policy measures		
Review and modify ferry terminal facilities to ensure passenger		
safety and accessibility, with a specific focus on PWDs, pregnant		
women, people with young children, and senior mcitizens		
Review and modify buses and bus terminals to ensure passenger		
safety and accessibility, with a specific focus on PWDs, pregnant		
women, people with young children, and senior citizens		
Provide special arrangements for the elderly in public		
transportation, including introducing a scheme for discounted		
public transport		
Establish and enforce standards on accessibility to		
transportation services for the elderly in line with international		
best practice		
Provide special arrangements for PWDs in public transportation.		

Provide special arrangements for PWDs in public transportation, including introducing a scheme for free public transport for registered PWDs

Develop and train to use internet-based systems for women to work from home

Strategic Action Plan 19-23

Policy document

Year

2019

2019

Strategic Action Plan 19-23

Notes



(*) Policy measures and targets were extracted from policy documents as listed in the ATO National Transport Policies Database

https://bit.ly/ATOpolicyrepository

References

(1) UN Population Database (2022), https://population.un.org/wpp/

(2) World Bank (2022), https://data.worldbank.org/

(3) International Labor Organization (ILO, 2023), https://ilostat.ilo.org/data/bulk/

(4) Working from home: from invisibility to decent work (ILO, 2021),

https://webapps.ilo.org/digitalguides/en-gb/story/working-from-home#introduction

(5) Global Status Report on Road Safety 2023 (WHO, 2023),

https://www.who.int/teams/social-determinants-of-health/safety-and-mobility/global-status-report-on-road-safety-2023

(6) Global Burden of Disease 2021 (IHME, 2023), https://vizhub.healthdata.org/gbd-results/

(7) Global Gender Gap Report 2022 (WEF, 2022), https://www.weforum.org/publications/global-gender-gap-report-2022/

(8) International Telecommunication Union (ITU, 2022), https://www.itu.int/en/ITU-D/Statistics/Pages/stat/default.aspx

(9) UN Database on Household Size and Composition (2022), https://population.un.org/Household/index.html

(10) ESMAP Gender and Energy Indicators (World Bank, 2022),

https://energydata.info/dataset/esmap-gender-and-energy-indicators

(11) Global Health Observatory (WHO, 2016), https://www.who.int/data/gho/data/indicators/indicators

https://www.who.int/data/gho/data/indicators/indicator-details/GHO/prevalence-of-insufficient-physical-activity-among-adults-aged-18-years-(age-standardized-estimate)-(-)

Disclaimer

The Asian Transport Outlook (ATO) project collects, collates, and organizes data from publicly available official, as well as reputable and peer-reviewed secondary sources, which may contain incomplete or inconsistent data. It is important to note that the ATO does not generate data. Moreover, while the ATO carries out quality control and assurance of whether the data are truthfully reflected in the ATO, the ATO does not make any warranties or representations as to the appropriateness, quality, accuracy, or completeness of the data in the ATO databases, and in the knowledge products that are produced from such. Users are encouraged to scrutinize, verify, interpret, and judge the data before utilizing them.

The ATO is an initiative developed under TA-6763 REG: Accelerating Innovation in Transport - Asian Transport Outlook: Phase 3 (55119-001) of the Asian Development Bank (ADB) and is also being supported by the Asian Infrastructure Investment Bank (AIIB) through Purchase Order No. CW39446 AIIB Support: Asian Transport Outlook Phase 3.





