Timor-Leste

Gender in Transport

Population (2024)

1.4 million

Female population

49%

GDP (PPP, 2022) **6.25 billion USD**

GDP per capita (PPP, 2022)

4,657 USD

(2)

Employment in transport

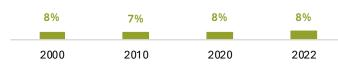
Female employment in transport sector (2022)

1.9 thousand female employees

Total employment in transport sector (2022) **22.9 thous and employees**

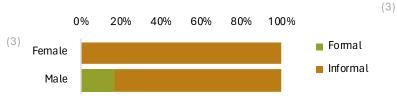
Between 2010 and 2022, Timor-Leste's female employment in the transport sector increased by 1 thousand female employees, growing 8% annually

Share of females in total transport employment



Share of transport in total female employment

Share of females in transport-related employment by nature of work (formal and informal) (2023)



 $Transport-related\ employment\ covers\ (1)\ wholes\ ale\ and\ retail\ trade\ and\ repair\ of\ motor\ vehicles\ and\ motor\ cycles\ , (2)\ land\ transport\ and\ transport\ via\ pipelines\ , (3)\ warehous\ ing\ and\ support\ activities\ for\ transport\ ation\ , (4)\ manufacture\ of\ coke\ and\ refined\ petroleum\ products\ , (5)\ water\ transport\ , (6)\ manufacture\ of\ motor\ vehicles\ ,\ trailers\ and\ semi-trailers\ ,\ trailers\ and\ semi-trailers\ ,\ delivers\ before the constraint of\ transport\ ,\ delivers\ before\ transport\ ,\ delivers\ ,\ delivers\ ,\ trailers\ ,\ delivers\ ,\$

 (3) (7) airtransport, (8) manufacture of other transport equipment, (9) postal and courier activities

Average monthly wage in transport and storage (2021)

| Female | Male | Male | 211 USD |

Home-based workers as a percentage of total employment (2013)

(3)

0.34%	0.47%	0.68%	0.73%	
2000	2010	2020	2022	

Female employment in transport by economic activity

Whole sale and retail trade and repair of motor vehicles and motorcycles

Land transport and transport via pipelines

Ware housing and support activities for transportation

Manufacture of coke and refined petroleum products

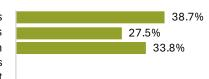
Water transport

Manufacture of motor vehicles, trailers and semi-trailers

Air transport

Manufacture of other transport equipment

Postal and courier activities



Wholes ale and retail trade and repair of motor vehicles and motorcycles, 2013; Land transport and transport via pipelines, 2022; Warehousing and support activities for transportation, 2013

Asian Transport Outlook





(3)

(4)

Developed with the support of:

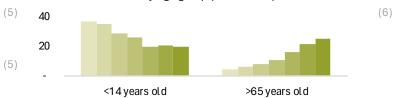
Road safety

Total road crash fatalities (2021)

159 deaths

Share of females in road crash fatalities (2021) n.d.

Road crash fatalities by age group (1990-2019)



Others

Global Gender Gap ranking (out of 152 countries)

Share of households with female head (2016)

17% (9)

Share of women in high-level decision-making positions in the environment, transport, and energy sectors

n.d. (10)

Share of population with insufficient physical activity (2016) Share of total population shopping using the internet (2022) | Female population | Total population

18% | Female population |Total population 25%

(11)n.d. n.d. (8)







Notes



(*) Policy measures and targets were extracted from policy documents as listed in the ATO National Transport Policies Database

https://bit.ly/ATOpolicyrepository

References

(1) UN Population Database (2022), https://population.un.org/wpp/

(2) World Bank (2022), https://data.worldbank.org/

(3) International Labor Organization (ILO, 2023), https://ilostat.ilo.org/data/bulk/

(4) Working from home: from invisibility to decent work (ILO, 2021),

https://webapps.ilo.org/digitalguides/en-gb/story/working-from-home#introduction

(5) Global Status Report on Road Safety 2023 (WHO, 2023),

https://www.who.int/teams/social-determinants-of-health/safety-and-mobility/global-status-report-on-road-safety-2023

(6) Global Burden of Disease 2021 (IHME, 2023), https://vizhub.healthdata.org/gbd-results/

(7) Global Gender Gap Report 2022 (WEF, 2022), https://www.weforum.org/publications/global-gender-gap-report-2022/

(8) International Telecommunication Union (ITU, 2022), https://www.itu.int/en/ITU-D/Statistics/Pages/stat/default.aspx

(9) UN Database on Household Size and Composition (2022), https://population.un.org/Household/index.html

(10) ESMAP Gender and Energy Indicators (World Bank, 2022),

https://energydata.info/dataset/esmap-gender-and-energy-indicators (11) Global Health Observatory (WHO, 2016),

https://www.who.int/data/gho/data/indicators/indicator-details/GHO/prevalence-of-insufficient-physical-activity-among-adults-aged-18-years-(age-standardized-estimate)-(-)

Disclaimer

The Asian Transport Outlook (ATO) project collects, collates, and organizes data from publicly available official, as well as reputable and peer-reviewed secondary sources, which may contain incomplete or inconsistent data. It is important to note that the ATO does not generate data. Moreover, while the ATO carries out quality control and assurance of whether the data are truthfully reflected in the ATO, the ATO does not make any warranties or representations as to the appropriateness, quality, accuracy, or completeness of the data in the ATO databases, and in the knowledge products that are produced from such. Users are encouraged to scrutinize, verify, interpret, and judge the data before utilizing them.

The ATO is an initiative developed under TA-6763 REG: Accelerating Innovation in Transport - Asian Transport Outlook: Phase 3 (55119-001) of the Asian Development Bank (ADB) and is also being supported by the Asian Infrastructure Investment Bank (AIIB) through Purchase Order No. CW39446 AIIB Support: Asian Transport Outlook Phase 3.





